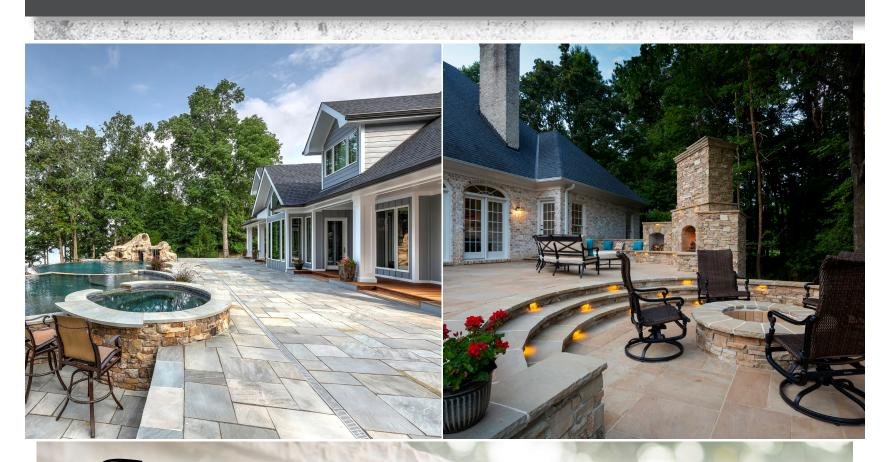


# THE CASTLE COLLECTION



# Featuring Natural Stone Patio Packs & Finishings










### The Patio Pack Convenience

Jumbo sized natural paving stones in convenient patio packs make project waste and expense minimal.



Flagstone Flooring

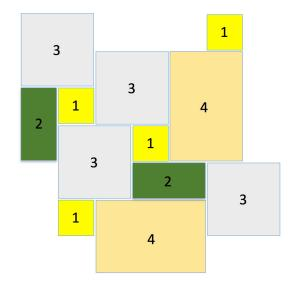


Castle Grey



Castle **Buff** 






#### Jumbo French Pattern

11.5 x 11.5 - 12 Pieces/Pallet 11.5 x 23.5 - 6 Pieces/Pallet

23.5 x 23.5 - 12 Pieces/Pallet

23.5 x 35.5 - 6 Pieces/Pallet

= 108 Sq. Ft. of Materials





#### Pier Cap

24 x 24 x 2 20 Pieces/Pallet Chiseled edge on all 4 sides



#### **Wall Cap**

14 x 24 x 2 40 Pieces/Pallet Chiseled edge along front and back



#### **Treads**

12 x 72 x 2 -OR- 24 x 72 x 2 15 Pieces/Pallet 12 Pieces/Pallet Chiseled edge along front



Castle Grey



Castle Buff



Castle Grey



Castle Buff



Castle Grey



Castle Buff



#### **Stepping Stone**

18" 72 Pieces/Pallet



#### **Steps**

 $16 \times 36 \times 6$  -OR-  $16 \times 48 \times 6$  6 Steps/Pallet



Castle Grey



Castle Buff



Castle Grey



Castle Buff

# **Seamless Project Solutions**

The Castle Collection provides you with seamless solutions to complete your entire project. From patio flooring to coordinating finishing pieces, this collection is perfect for any project big or small!



# We have everything you need to get the job done

# Accessories

We have everything you need to get the job done.

## Need an Installer?

We can connect you with experienced installers in your area.

# Pickup & Delivery Options

We can have your order delivered to your job site for your convenience.



#### Supplier Notes:

1. Color and texture variations are part of what makes natural stone desirable. No two pieces will ever be the same. 2. Color ranges may vary. Here is what you can expect: Castle Grey: mixed hues ranging from light to dark grey. Castle Buff: mixed beiges, browns and greys with occasional veining and swirl 3. Iron is part of most natural stone products. Minor discoloration and rusting can be expected after installation and can often add appeal to a finished project. In most cases, iron deposits can be detected on the stone prior to installation. In the case of excessive deposits (greater than 20% of the surface area), please make SiteOne aware prior to installation so we can work together to ensure a satisfactory finished project.



# Contact or visit us for more information

